

				()
Prepared (also subject responsible if other)		No.		
ETH/RZX Gábor Bettesch +36 1 437 7918		155 17-CNL 113 337 Uen		
Approved	Checked	Date	Rev	Reference
ETH/RZXC (Elemér Lelik)		2009-03-16	G	GASK2

MTP3/MTP3b/M3UA Test Port for TTCN-3 Toolset with TITAN, Function Specification

Contents

1	Introd	uction	2
-	1.1	Revision History	
	1.2	How to read this document	
	1.3	Scope	
	1.4	References	
	1.5	Abbreviations	
	1.6	Terminology	
2	Gener	al	7
3	Functi	on Specification for testing with SEA	8
	3.1	Overview	8
	3.2	Supported specifications	8
	3.3	Interfaces	
	3.3.1	Connection with the SUT	
	3.3.2	The User Interface: the Abstract Service Primitives	9
	3.4	The implemented protocols	
	3.4.1	The classical protocol: the Message Transfer Part	10
	3.4.2	The M3UA protocol	
	3.5	Additional services	
	3.5.1	Loopback	
	3.5.2	Filtering	
	3.6	Capacity and Limitation	17
4	Functi	on specification for testing with real target	18
	4.1	Map operation	
	4.2	Data transfer	19
	4.3	Unmap operation	19
	4.4	Error situations	20
	4.5	Capacity and Limitations	20
5		on Specification for testing with SEA in STC mode	
	5.1	Connection establishment	
	5.2	Data transfer	
	5.3	Disconnection	21
6	Functi	on Specification for testing with real target in STC mode .	22



Prepared (also subject responsible if other)		No.		
ETH/RZX Gábor Bettesch +36 1 437 7918		155 17-CNL 113 337 Uen		
Approved	Checked	Date	Rev	Reference
ETH/RZXC (Elemér Lelik)		2009-03-16	G	GASK2

1 Introduction

1.1 Revision History

Date	Rev	Characteristics	Prepared
2004-02-25	Α	Approved	ETHBAAT
2004-09-28	PB1	Chinese version (MPT) added	ETHGBH
2004-09-30	В	Inspected	ETHGBH
2005-01-27	PC1	Testing of real target added	ETHGBH
2005-02-09	PC2	Modifications according to [26]	ETHGBH
2005-10-12	PD1	New service type MTP3b TTC	EJMTCSO
2006-01-20	D	Full revision	EJMTCSO
2006-01-27	PE1	New ASPs added	EPTEDIM
2006-02-15	PE2	Corrected after review	EPTEDIM
2006-08-10	Е	Full revision	ETHJGI
2006-08-15	PF1	STC mode added	ETHGBH
2008-02-08	PG1	MTPiup mode and Dynamic connection feature added	ETHGBH

1.2 How to read this document

This is the Function Specification for the MTP3/MTP3b/M3UA test port. The MTP3/MTP3b/M3UA test port is developed for the TTCN-3 Toolset with TITAN according to the Requirement Specifications [5],[25],[28],[29],[30]. This document should be read together with Product Revision Information [4].

The knowledge of the TITAN TTCN-3 Test Executor [2] and the TTCN-3 language [1] is essential.

The knowledge of the specifications of Signalling System 7 and M3UA created by ITU-T, ANSI, IETF, TTC and MPT ([10]-[20],[24]) is of importance. Knowledge of Ericsson function specifications [21], [22] is useful.

1.3 Scope

The purpose of this document is to specify the functionality of the MTP3/MTP3b/M3UA test port. The test port can inter-work with

- SEA by means of MPH [6], [7], [8] and [9]
- Real target through M3UA server [26] or M3UA Daemon [27].



		1 0110 11011 01		O11	0 (22)
Prepared (also subject responsible if other)		No.	No.		
ETH/RZX Gábor Bettesch +36 1 437 7918		155 17-CNL 1	155 17-CNL 113 337 Uen		
Approved	Checked	Date	Rev	Reference	
ETH/RZXC (Elemér Lelik)		2009-03-16	G	GASK2	

This specification is based on the specifications created by ITU-T, ANSI, TTC, MPT and IETF([10]-[20],[24]) and the related Ericsson functional specifications ([21] and [22]).

In several nodes the GCP over SCTP is implemented, meaning the M3UA layer is missing. In order to minimize the impact on existing GCP over M3UA test suites new modes are added to MTP3/M3UA Test Port, which simulate the lack of MTP3/M3UA layer:

MTP3ServiceType='STC' used for testing with SEA. See chapter 5

MTP3ServiceType='TargetSTC' used for testing real target through M3UA Server. See chapter 6.

1.4 References

- [1] ETSI ES 201 873-1 V3.2.1 (2007-02)

 Methods for Testing and Specification (MTS); The Testing and Test
 Control Notation version 3; Part 1: TTCN-3 Core Language
- [2] 1/198 17-CRL 113 200 Uen
 User Guide for TITAN TTCN-3 Test Executor
- [3] 1531-CRL 113 200 Uen Installation Guide for TITAN TTCN-3 Test Executor
- [4] 109 21-CNL 113 337-8 Uen MTP3/MTP3b/M3UA Test Port for TTCN-3 Toolset with TITAN, Product Revision Information
- [5] EED/Z/P-03:015 Rev B PDU CNES – TTCNV3 Requirement Specification
- [6] SEA homepage:
 http://tcs.uab.ericsson.se/products/aps/ste/products/sea/sea_index.html
 ml
- [7] 1/155 19-CAA 209 1012 Uen, Rev B: Interwork Description for MPH (Message Protocol Handler) component http://tcs.uab.ericsson.se/products/aps/ste/products/sea/docs/iwd_latest/IWD_MPH.html
- [8] 2/155 19-CAA 209 1012 Uen, Rev D Interwork Description for MPH (Message Protocol Handler) libraries http://tcs.uab.ericsson.se/products/aps/ste/products/sea/docs/iwd_latest/IWD_MPHclient.html
- [9] /Unknown document number/
 Interwork Description for SS7 Signalling Terminal protocol in SEA PA1
 http://tcs.uab.ericsson.se/products/aps/ste/products/sea/docs/iwd_latest/IWD_SS7ST.html



					` '
Prepared (also subject responsible if other)		No.			
ETH/RZX Gábor Bettesch +36 1 437 7918		155 17-CNL 113	337 Uen		
Approved	Checked	Date	Rev	Reference	
ETH/RZXC (Elemér Lelik)		2009-03-16	G	GASK2	

- [10] ITU-T Recommendations Q.700 (03/93) Specifications of Signalling System No. 7 (SS7) INTRODUCTION TO CCITT SIGNALLING SYSTEM NO. 7
- [11] ITU-T Recommendations Q.701 (03/93)
 Specifications of Signalling System No. 7 (SS7)
 FUNCTIONAL DESCRIPTION OF THE MESSAGE TRANSFER
 PART (MTP) OF SIGNALLING SYSTEM NO. 7
- [12] ITU-T Recommendations Q.702 (Blue book) Specifications of Signalling System No. 7 (SS7) SIGNALLING DATA LINK
- [13] ITU-T Recommendations Q.703 (07/96)
 Specifications of Signalling System No. 7 (SS7)
 Signalling Link
- [14] ITU-T Recommendations Q.704 (07/96)
 Specifications of Signalling System No. 7 (SS7)
 Signalling Network functions and messages
- [15] ITU-T Recommendations Q.707 (Blue Book)
 Specifications of Signalling System No. 7 (SS7)
 TESTING AND MAINTENANCE
- [16] ITU-T Recommendations Q.710 (Blue Book) Specifications of Signalling System No. 7 (SS7) Simplified MTP Version for Small Systems
- [17] ITU-T Recommendations Q.2210 (07/96) Specifications of Signalling System No. 7 (SS7) Message Transfer Part Level 3 functions and messages using the services of ITU-T Recommendation Q.2140
- [18] IETF RFC 3332 (2002 September) Signaling System 7 (SS7) Message Transfer Part 3 (MTP3) – User Adaptation Layer
- [19] ANSI T.1.111 (2001)
 Signalling System Number 7 (SS7) Message Transfer Part (MTP)
- [20] TTC JT-Q704 (04/2002)

 Message Transfer Part (MTP), Signalling Network Functions
- [21] 3/15517-FAY 112 011/2 Uen Rev B CCITT7 Signalling System No.7, Message Transfer Part
- [22] 2/1056-FCPW 101 086/P-1 Uen Rev B M3UA Protocol Specification for SS7 over IP, CNCS 4.0
- [23] ITU-T Recommendations Q.2140 (1995)
 B-ISDN signalling ATM Adaptation Layer (SSCF and NNI)



5 (22)



					- (/
Prepared (also subject responsible if other)		No.			
ETH/RZX Gábor Bettesch +36 1 437 7918		155 17-CNL 113 337 Uen			
Approved	Checked	Date	Rev	Reference	
ETH/RZXC (Elemér Lelik)		2009-03-16	G	GASK2	

- [24] GF001-9001 (August 1990) Technical Specifications of SS7 for National Telephone Network of China
- [25] 15/0363 FCPW 101 97/F Uen Rev C TTCNv3 Requirement Specification for MSC R12
- [26] 109 21-CNL 113 410-1 Uen M3UA Server for TTCN-3 Toolset with TITAN, Product Revision Information
- [27] 109 21-CNL 113 487-3 Uen
 M3UA SCTP Daemon for TTCN-3 Toolset with TITAN, Product
 Revision Information
- [28] 16/0363 FCPW 101 97/E Uen Rev A
 Requirement Specification: MTP3/M3UA, SCCP and TCAP Test Port
 Improvements
- [29] 5/0363-1/FCP 101 2180-CR3 Uen Rev A MSC-S BC Changes and Improvements
- [30] 6/0363 FCP 101 3665/P Uen Rev A TTCNv3 Requirement Specification for MSC R13

American National Standards Institute

1.5 Abbreviations

ANSI

ANOI	American National Standards Institute
ASP	Abstract Service Primitive
ATM	Asynchronous Transfer Mode
BICC	Bearer Independent Call Control
DPC	Destination Point Code
IETF	Internet Engineering Task Force
IP	Internet Protocol
ISUP	ISDN User Part
ITU	International Telecommunication Union
ITU-T	Telecommunication Standardization Sector of ITU
IUP	Interconnect User Part
IUT	Implementation Under Test
MPH	Message Protocol Handler



Ericsson Internal

6 (22)

FUNCTION SPECIFICATION ETH/RZX Gábor Bettesch +36 1 437 7918 155 17-CNL 113 337 Uen Checked Reference Approved Date Rev G GASK2 ETH/RZXC (Elemér Lelik) 2009-03-16

> **MPT** Ministry of Post and Telecommunications (People's Republic of China)

MSU Message Signal Unit

MTP3 Message Transfer Part level 3

MTP3b MTP3 adaptation for Q.2140

M3UA SS7 MTP3 User Adaptation Layer

NI **Network Indicator**

OPC Originating Point Code

PDU **Protocol Data Unit**

RFC Request For Comments

SEA Simulator Environment Architecture

SIF Service Information Field

SIO Service Information Octet

SPC Signalling Point Code

SS7 Signalling System No 7

SCTP Stream Control Transmission Protocol

SUT System Under Test

TTCN-3 Testing and Test Control Notation version 3

TTC Telecommunications Technology Committee (Standardization body of Japan)

1.6 **Terminology**

MTP3 MTP level 3, the signalling network layer of SS7

MTP3-User Any protocol normally using the services of the SS7 MTP3 or

M3UA (e.g. ISUP, SCCP, TUP, etc).

M3UA MTP3 User Adaptation Layer. M3UA is a protocol supporting the

transport of any SS7. MTP3-User signalling over IP using the

services of the SCTP protocol. (See [18])

Test Port An adaptation between the TTCN-3 Test Executor and the SUT.



Ericsson Internal

FUNCTION SPECIFICATION 7 (22)

					` '
Prepared (also subject responsible if other)		No.			
ETH/RZX Gábor Bettesch +36 1 437 7918		155 17-CNL 113 337 Uen			
Approved	Checked	Date	Rev	Reference	
ETH/RZXC (Elemér Lelik)		2009-03-16	G	GASK2	

SEA Simulator Environment Architecture, provides the possibility to

have simulated AXE nodes running on a Unix workstation.

STC Mode In this mode the implementation of MTP3 layer or the M3UA

> layer is missing. It was introduced to be able to test GCP over SCTP with the same test cases as GCP over M3UA, but it can be used also to test the MTP3 layer or the M3UA layer itself.

General 2

This Test Port is developed for testing higher level protocols over the already tested MTP3 and M3UA protocols.

In STC mode it can be used for testing the MTP3 and M3UA protocols themselves.

The test port implements the MTP3 protocol specified by ITU-T in [10]-[17], by ANSI in [19], by TTC in [20], by MPT in [24] and M3UA specified in [18].

The SUT can be

- Simulator Environment Architecture (SEA) and the software implementation loaded in it
- Real target through M3UA Server [26] or M3UA Daemon [27]

The user of the test port ("MTP3-User") is any next higher level protocol.

The test port communicates with its user by means of Abstract Service Primitives (ASPs), described below. The test port communicates with its peer protocol by means of messages i.e. protocol data units (PDUs).



Prepared (also subject responsible if other)		No.			
ETH/RZX Gábor Bettesch +36 1 437 7918		155 17-CNL 113 337 Uen			
Approved	Checked	Date	Rev	Reference	
ETH/RZXC (Elemér Lelik)		2009-03-16	G	GASK2	

3 Function Specification for testing with SEA

3.1 Overview

The test port provides the following functionalities:

- Builds a connection to the SUT (see **3.3.1**).
- Makes a mapping between ASPs (see 3.3.2) and messages (PDUs) carried by MPH according different specifications (see 3.2)
- Implements some management functionalities

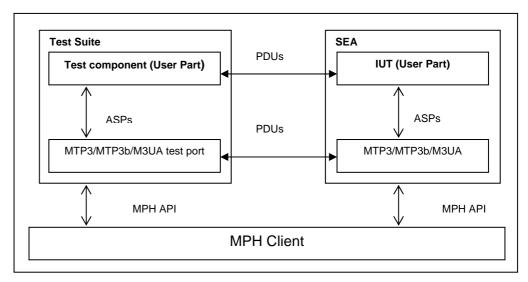


Figure 1 The overview of the test system using MTP3/MTP3b/M3UA test port

3.2 Supported specifications

The service type or the "flavour" of the test port defines which specification should be followed. The service type of the test port and its peer should be identical.

These types are:

- MTP3 ITU-T (applies [10]-[16])
- MTP3 ITU-T for IUP
- MTP3 ANSI (applies [19])
- MTP3 TTC and MTP3b TTC (applies [20])
- MTP3 MPT (applies [24])



						- ,	\— <i>-</i> ,
Prepared (also subject responsible if other)	No.						
	ETH/RZX Gábor Bettesch +36 1 437 7918		155 17-CNL 113 337 Uen				
	Approved	Checked	Date	Rev	Reference		
	ETH/RZXC (Elemér Lelik)		2009-03-16	G	GASK2		

M3UA IETF (applies [18])

These are discussed in the following chapters (see chapter 3.4).

3.3 Interfaces

3.3.1 Connection with the SUT

The Test Port provides two connection modes –determined via configuration parameter- for connection establishment between the executable test suite and the SEA.

In a semi-static connection mode the connection is built up whenever a map operation is requested in TTCN-3 and disconnection is issued when an unmap operation is called.

In dynamic connection mode the connection is built up only via calling function f_MTP3_SEA_connect and disconnection is issued when f_MTP3_SEA_disconnect function is called.

The test port opens an MPH channel (see [7] and [8]) and establishes the connection between the MPH Interface of SEA and the test component. The MPH interface is of the "SS7 Signalling Protocol" type (see [9]).

The communication goes on protocol MTP3, MTP3b or M3UA according the variable settings in the configuration file of the test suite.

3.3.2 The User Interface: the Abstract Service Primitives

These ASPs and their behaviour rules are identical in MTP3 and M3UA. In other words MTP3 and M3UA are identical from the MTP3-User's point of view.

The ASPs of the test port are a subset of MTP primitives as they specified in [11], [18], [19], [20] and collected in Table 1.

ITU-T, ANSI, IETF a	and TTC names	Test port	
Generic name	Specific name	Parameters	ASP name
MTP-TRANSFER	Request or indication	OPC, DPC, SLS, SIO, User data	ASP_MTP3_TRANSFERreq, ASP_MTP3_TRANSFERind
MTP-PAUSE	Indication	Affected DPC	Not implemented
MTP-RESUME	Indication	Affected DPC	ASP_MTP3_RESUME
MTP-STATUS	Indication	Affected DPC Cause	Not implemented

Table 1 Message Transfer Part Service Primitives and their implementation



			-0	,,,	· ()
Prepared (also subject responsible if other)		No.			
ETH/RZX Gábor Bettesch +36 1 437 7918		155 17-CNL 113 337 Uen			
Approved	Checked	Date	Rev	Reference	
ETH/RZXC (Elemér Lelik)		2009-03-16	G	GASK2	

The MTP3 User can send message ASP_MTP3_TRANSFERreq and can receive message ASP_MTP3_TRANSFERind and ASP_MTP3_RESUME.

3.4 The implemented protocols

3.4.1 The classical protocol: the Message Transfer Part

3.4.1.1 Overview of MTP

This chapter is valid for test port implementation of MTP ITU-T ([11]-[16]), MTP ANSI [19], MTP TTC [20] and MTP MPT [24]. They differ from each other only in the size of certain fields, therefore their description and implementation can be performed together.

SS7 is a general purpose common channel signalling (CCS) system. According to the layered architecture described in Q.700 its 3 lower layers constitute the Message Transfer Part (MTP).

"The overall function of the Message Transfer Part is to serve as a transport system providing reliable transfer of signalling messages between the locations of communicating user functions."

MTP level 1 (MTP1) or "Signalling data link functions" "defines the physical, electrical and functional characteristics of a signalling data link and the means to access it" (see 2.2.2/Q.700 in [10])

MTP level 2 (MTP2) or "Signalling link functions" defines the functions and procedures for the transfer over one individual signalling data link. It defines and handles the Signalling Unit Formats (see Figure A.1/Q.703 in [13]). From our point of view only the basic Message Signal Unit (MSU) is relevant and implemented to a certain extent.

MTP level 3 (MTP3) or "Signalling network functions and messages" (see Q.704) defines network routing, network managing, network testing and message transferring functions. It uses only SIO and SIF (see below).

F Flag (8bits)	CK check bits (16bits)	SIF=Signalling information field (8n bits, n>=2)	SIO (8bits)	BSN, BIB, FIB etc. (48 bits)	Flag > (8bits
----------------------	------------------------------	--	----------------	---------------------------------	------------------

Figure 2 The Message Signal Unit Format according ITU-T Q.703, T.1.111.3-2001 and JT-Q704

SIO (service information octet) is discussed in 14.2/ Q.704 in [14]. It defines the type of the message if it is a user part signal (e.g. ISUP or SCCP) or if the message is a management or a testing signal. It also contains the network type information (e.g. national, international).

SIF (service information field) contains the label and in particular the routing label (see Figure 3/Q.704 in [14]).



Prepared (also subject responsible if other)		No.			
ETH/RZX Gábor Bettesch +36 1 437 7918		155 17-CNL 113 337 Uen			
Approved	Checked	Date	Rev	Reference	
ETH/RZXC (Elemér Lelik)		2009-03-16	G	GASK2	

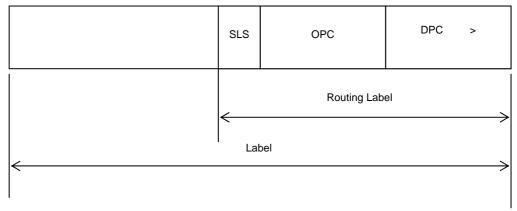
The only difference from the test point of view is the length of the SIF.

Specification	Length of the SIF in MSU (octets)	Reference	
MTP3 ITU-T, TTC, MPT	2272	2.3.8/Q.703	
MTP3 ANSI	2272	4.3.4/T1.11.1 2.3.8/T1.111.3	

Table 2 The length of the SIF

In the SEA simulation the MTP 1-2 are implemented hidden from the Test Port and only the SIO and SIF fields are defined and transferred..

SIF contains the label. The structure of the label is shown in Figure 3, according to 2.2/Q.704 in [14].



OPC Originating Point Code

DPC Destination Point Code

SLS Signalling Link Selection

Figure 3 Routing label structure (> shows the first bit transmitted)

Specifications ANSI, TTC and MPT are "intended to be compatible with ITU-T Recommendations Q.701 through 710" (see [10]-[16]). The main difference from the test point of view is the size of the fields.

The next table summarizes the size of the fields in different national standards. A good comparison is given in the Ericsson function specification [21].



Prepared (also subject responsible if other)		No.		
ETH/RZX Gábor Bettesch +36 1 437 7918		155 17-CNL 113 337 Uen		
Approved	Checked	Date	Rev	Reference
ETH/RZXC (Elemér Lelik)		2009-03-16	G	GASK2

	Length in bits							
Field	ITU-T	ITU-T for IUP	ANSI	TTC national*	MPT national**			
SIO	8	8	8	8	8			
DPC	14	14	24	16	24			
OPC	14	14	24	16	24			
SLS	4	12***	8	4	4			

^{*:} If SIO sub-service field>=2.Otherwise TTC international is the same as ITU-T

Table 3 Size of fields in the different national standards

Note: in case of service type MTP3b TTC (ATM TTC National) an additional Priority Octet can be found at the beginning of the message, which is transparently sent back in the next answer message by the test port. In the first message this additional octet is 0.

The message signal units (MSUs) transport information

- a between MTP3-Users
- b between MTP3 levels as inner testing, maintenance and routing information.

Case 'a' is performed by mapping the information between the ASPs and MSUs.

Case 'b' is invisible for the User Part and discussed in following chapters.

3.4.1.2 Supported MTP functions

The test port implements only a subset of the functionality specified by ITU-T, ANSI, TTC and MPT. The reasons of the restrictions are:

- MTP level 1 and level 2 are only simulated as described in section 3.4.
- There is only one signalling link between the test port/suite and the SUT.
- Test port is simplified for testing purposes (e.g. only a subset of the ASPs are implemented)

3.4.1.2.1 Signalling data link functions (level 1)

These functions specified in Q.702 [12], [19] and JT-Q702 cannot be implemented because of a/3.4.1.2. Data transfer is performed, of course.

3.4.1.2.2 Signalling link functions (level 2)

These functions specified in Q.703, [19] and Q.703 and JT-Q701 cannot be implemented because of a/3.4.1.2. Data transfer is performed, of course.

^{**:} MPT international is the same as ITU-T

^{***:} This is the CIC field instead of SLS



Prepared (also subject responsible if other)		No.		
ETH/RZX Gábor Bettesch +36 1 437 7918		155 17-CNL 113 337 Uen		
Approved	Checked	Date	Rev	Reference
ETH/RZXC (Elemér Lelik)		2009-03-16	G	GASK2

3.4.1.2.3 Signalling network functions (level 3)

- Signalling network functions can be divided into two basic categories:
- Signalling message handling
- Signalling network management

Here is the list of functions and their implementation status:

Name	Reference	Status of implementation	Reason (cf. 3.4.1.2)	Remark
Signalling message handling/ Message routing	1.2.3/Q.704 2.3/Q.704	Not applicable	b	
Signalling message handling/ Message discrimination	1.2.3/Q.704 2.4/Q.704	Partially	b,c	Implemented as filtering which can be switched off
Signalling message handling/ message distribution	1.2.3/Q.704 2.4/Q.704	Not implemented	С	Only one user can be applied at the same time. Simplified for Distribution=delivery
Signalling network management/ signalling traffic management (changeover, changeback, forced rerouting, controlled rerouting and MTP restart)	1.3.3/Q.704 5-9, 11/Q.704	Partially	b	Answer for request is a must and implemented, see 3.4.1.2.4
Signalling network management/ signalling link management (restoration, activation, inactivation, link set activation, automatic allocations)	1.3.4/Q.704 12/Q.704	Partially	b	Answer for request is a must and implemented, see 3.4.1.2.4
Signalling network management/ signalling route management (transfer-prohibited, transfer- allowed, transfer restricted)	1.3.5/Q.704 13/Q.704	Partially	С	Answer for request is a must and implemented, see 3.4.1.2.4

Table 4 Signalling network functions

3.4.1.2.4 Handling of Network Management Messages by MTP3

The implementation is based on 12/Q.704 and restricted only for giving an answer for any request without any other activities. All messages can be found in Table 1/15.3/Q.704 [14].

In case of management messages the service indicator (SI) field of SIO is 1.



		(,			
Prepared (also subject responsible if other)		No.			
ETH/RZX Gábor Bettesch +36 1 437 7918		155 17-CNL 113 337 Uen			
Approved	Checked	Date	Rev	Reference	
ETH/RZXC (Elemér Lelik)		2009-03-16	G	GASK2	

Implemented answering rules are collected in Table 5. For the listed messages an answer should be sent back. Other messages are logged only. For details see 15.3/Q.704 in [14].

H0/H1	Meaning	Answer	
0x51	CBD	CBA (0x61)	
0x26 (! Not implemented)	MIM/LUN	MIM/LUA (0x46)	
0x16	MIM/LIN	MIM/LID (0x56)	

CBD: Change-back declaration signal
CBA: Change-back acknowledgement signal
MIM: Management inhibit messages

MIM: Management inhibit messages
LIN: Link inhibit signal
LID: Link inhibit denied signal
LUN: Link uninhibit signal

LUA: Link uninhibit acknowledgement signal

Table 5 Handling of management messages

3.4.1.2.5 Handling of Test and Maintenance Messages by MTP3

All signalling node may periodically send SLTM messages to check if its neighbours are alive. It expects an answer SLTA for it. Therefore the test port sends SLTA for SLTM. In case of SLTA message reception a TRA message is replied. Other messages are logged only. For details see 5/Q.707 in [15]

H0/H1	Meaning	Answer
0x11	SLTM	SLTA (0x21)
0x21	SLTA	TRA (0x17)
0x84	SRA (only in TTC)	Log only

SLTM: Signalling Link Test Message

SLTA: Signalling Link Test Acknowledge message SRA: Signalling Routing Test Acknowledge message

Table 6 Handling test and maintenance messages by the test port

3.4.2 The M3UA protocol

3.4.2.1 Signal unit formats in M3UA

The M3UA protocol is specified by IETF in its M3UA RFC 3332 [18]. "This protocol is specified for supporting the transport of any SS7 MTP3-User signalling (e.g. ISUP, BICC and SCCP messages) over IP using the services of the SCTP. Also, provision is made for protocol elements that enable a seamless operation of the MTP3-User peers in the SS7 and IP domains"-summarizes the Ericsson document [22].

"M3UA messages consist of a Common Header followed by zero or more variable length parameters, as defined by the message type. All the parameters contained in a message are defined in a Tag Length-Value format as shown below" (see RFC 3332 [18]):



					(,
Prepared (also subject responsible if other)		No.			
ETH/RZX Gábor Bettesch +36 1 437 7918		155 17-CNL 113 337 Uen			
Approved	Checked	Date	Rev	Reference	
ETH/RZXC (Elemér Lelik)		2009-03-16	G	GASK2	

Octet0 0	7	Octet1 0	7	Octet2 0	7	Octet3 0	7	
Version		Reserve	ed	Message Class		Message Type		
Message length								
 Message parameters								
···								

Figure 4 The M3UA message

The version is always 1.

The message parameter has the general form described in Figure 5.

0	7	0	7	0	7	0	7
	Parameter tag Parameter Length Parameter value						

Figure 5 Message parameters in the M3UA message

The received messages can be transferred to the user if the message class is "Transfer message" (=1) and the message type is "Payload data (DATA)" (=1). The DATA message contains the M3UA "Protocol data" (parameter) which is defined as follows:

Octet0		Octet1	Octet2	Octet3				
0	7	0 7	0 7	0 7				
	Protoc	col data	Length					
	Originating Point Code (OPC)							
		Destination F	Point Code (DPC)					
SI NI			MP	SLS				
	M3UA-User Protocol Data (Payload)							

Figure 6 The Protocol data parameter

The MTP3/MTP3b/M3UA user can send messages in the same manner. From the MTP3-User point of view all MTP-TRANSFER primitives can be transmitted.

General description can be found in [18] and in [22].



				(,	
Prepared (also subject responsible if other)	No.				
ETH/RZX Gábor Bettesch +36 1 437 7918		155 17-CNL 113			
Approved	Checked	Date	Rev	Reference	
ETH/RZXC (Elemér Lelik)		2009-03-16	G	GASK2	

M3UA can handle all kinds of messages (Management, transfer, traffic maintenance etc) but only the mentioned Transfer message should be transformed up/down as an MTP-TRANSFER primitive to/from the MTP3-User. Of course, if all MTP primitives were implemented, more messages should be transformed to/from the next upper level. Messages different from Transfer message are received and answered only by the real M3UA layer, or in our case by the test port.

3.4.2.2 M3UA messages

The M3UA messages are listed in the following table. User Part doesn't see most of them. They remain on level 3. (MTP3/) M3UA test port processes them according to the next table:

Message Class	Message Name	Abbrev.	sent	received	answer	
Management	Error	ERR	yes	yes	Log	
(MGMT)	Notify	NTFY	not app	licable 1)	Log	
Transfer	Payload Data	DATA	yes	yes	Transform and transfer to/from level4	
SS7 Signalling	Destination Unavailable	DUNA	yes	yes	Log	
Network	Destination Available	DAVA	yes	yes	Log	
Management (SSNM)	Destination State Audit	DAUD	yes	yes	DUNA/DAVA	
	Signalling Congestion	SCON	yes	yes	Log	
	Destination User Part Unavailable	DUPU	yes	yes	Log	
	Destination Restricted	DRST	not app	licable 1)	Log	
ASP State	ASP Up	ASPUP	yes	yes	ASPUPAck	
Management	ASP Down	ASPDN	yes	yes	ASPDNAck	
(ASPSM)	Heartbeat	BEAT	no	yes	BEAT_Ack	
	ASP Up Ack	ASPUP_Ack	yes	yes	ASPAC	
	ASP Down Ack	ASPDN_Ack	yes	yes	Log, status ch	
	Heartbeat Ack	BEAT_Ack	yes	no	Log	
ASP Traffic	ASP Active	ASPAC	yes	yes	ASPAC_Ack	
Maintenance	ASP Inactive	ASPIA	yes	yes	ASPIA_Ack	
(ASPTM)	ASP Active Ack	ASPAC_Ack	yes	yes	Log,status ch	
	ASP Inactive Ack	ASPIA_Ack	yes	yes	Log	
Routing Key	Registration Request	REG_REQ	not app	licable 2)	Log	
Management (RKM)	Registration Response	REG_RSP	not app	licable 2)	Log	
(IZIZIVI)	Deregistration Request	DEREG_REQ	not app	licable 2)	Log	
	Deregistration Response	DEREG_RSP	not app	licable 2)	Log	

Table 7 M3UA messages



			. 6.16.1611 6. 26.1.16711.611					
Prepared (also subject responsible if other)		No.						
ETH/RZX Gábor Bettesch +36 1 437 7918		155 17-CNL 113 337 Uen						
Approved	Checked	Date	Rev	Reference				
ETH/RZXC (Elemér Lelik)		2009-03-16	G	GASK2				

3.5 Additional services

3.5.1 Loopback

The test port is able to work in *loopback* mode. In that case each signal unit to be sent out will be immediately sent back to the handler of received signals instead of the "real" peer in the SEA. The OPC and DPC aren't changed. A good test suite can achieve a conversation between two test-driven parts if the loopback is switched on.

This functionality can be switched on/off by setting a parameter in the configuration file.

3.5.2 Filtering

The user (the tester) can select what kinds of signals are received. Signal is received if and only if the OPC, DPC are identical with the values, which are set in the configuration file.

3.6 Capacity and Limitation

In this mode the test port cooperates only with SEA. It is not applicable for testing real SS7 Signalling points.

Sequence control is not supported, because only SIO and SIF are implemented.

Error detection is not supported because only SIO and SIF are implemented.

Other limitations are discussed in previous chapters.



			-0	,,,	 (<i>,</i>
Prepared (also subject responsible if other)	No.				
ETH/RZX Gábor Bettesch +36 1 437 7918	155 17-CNL 113 337 Uen				
Approved	Checked	Date	Rev	Reference	
ETH/RZXC (Elemér Lelik)		2009-03-16	G	GASK2	

4 Function specification for testing with real target

If the configuration parameter shows, that the test port is working in target mode, then the test port establishes a connection towards a TCP server. This TCP server should be connected to M3UA Server, which ensures the connection towards the target SUT. In this case the test port just forwards the information (configuration parameters, ASPs) to the remote functionality over the TCP connection. In case of testing target MSC the M3UA functionalities over the TCP are implemented in M3UA Server [26] or in M3UA Daemon [27].

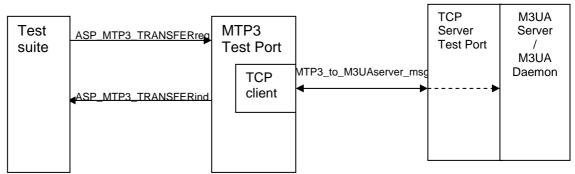


Figure 7 Overview of the possible test system in case of testing target MSC

Byte number	1.	2 3 4 5	6	7	8	9	10	11	12	13	14	15.	16n.
TRANSFERIND	0	length	sio	0	орс		dpc	dpc		sls	Data		
TRANSFERreq	1	length	sio	0	рс			dpc				sls	Data
REGISTER	2	length	ni	S	ut_	рс		test	er_po	2		m3ua_	system port
												ver	name
UNREGISTER	3	length	0										
STATUS	4	length	st.										
PAUSE	5	length	0										
RESUME	6	lenath	0										

st.:

0 REGISTER successful

1 REGISTER unsuccessful

2 UNREGISTER successful

3 UNREGISTER unsuccessful

4 spare

5 M3UA server down

6-255 spare

Table 8 List of messages sent in MTP3_to_M3UAserver_msg

4.1 Map operation

By calling map operation, the test port creates a TCP client and connects to the TCP server (whose location is determined via test port parameters) via using Abstract Socket.



Prepared (also subject responsible if other)	No.				
ETH/RZX Gábor Bettesch +36 1 437 7918	155 17-CNL 113 337 Uen				
Approved	Checked	Date	Rev	Reference	
ETH/RZXC (Elemér Lelik)	2009-03-16	G	GASK2		

Over the established TCP connection the parameters of the SUT are sent in REGISTER message. If the connection towards the SUT is established a STATUS message with 'REGISTER successful' value is received and the map operation finishes. If the STATUS received with another value or not received, then the mapping is unsuccessful and the test port stops with an error message.

4.2 Data transfer

The ASPs are collected in Table 9. They are similar to the ones described in chapter 3.3.2. However the test port can receive ASP_MTP3_PAUSE, ASP_MTP3_RESUME and ASP_MTP3_STATUS too.

If an ASP_MTP3_TRANSFERreq received from the test suite, then it is packed into the MTP3_to_M3UAserver_msg - TRANSFERreq message and sent over the TCP connection.

If an MTP3_to_M3UAserver_msg - TRANSFERind message is received over the TCP connection then this message is mapped into an ASP MTP3 TRANSFERind and sent to the test suite.

ASP_MTP3_PAUSE is received when the M3UA instance is not active in the M3UA server. ASP_MTP3_RESUME indicates that the M3UA instance has become active again. ASP_MTP3_STATUS is received on unsuccessful sending of M3UA messages.

ITU-T, ANSI, IETF and	Test port		
Generic name	Specific name	Parameters	ASP name
MTP-TRANSFER	Request or indication	OPC, DPC, SLS, SIO, User data	ASP_MTP3_TRANSFERreq, ASP_MTP3_TRANSFERind
MTP-PAUSE	Indication		ASP_MTP3_PAUSE
MTP-RESUME	Indication		ASP_MTP3_RESUME
MTP-STATUS	Indication		ASP_MTP3_STATUS

Table 9 MTP Service Primitives and their implementation for testing with real target

4.3 Unmap operation

By calling unmap operation, the test port sends UNREGISTER message over the TCP connection and waits until "UNREGISTER successful" is received in STATUS message. The received TRANSFERIND messages are ignored. (If something else or nothing is received, then the test port stops with error.) After reception of "UNREGISTER successful" the test port closes the TCP connection through the Abstract Socket.



Ericsson Internal

FUNCTION SPECIFICATION 20 (22)

Prepared (also subject responsible if other)	onsible if other)			No.				
ETH/RZX Gábor Bettesch +36 1 437 7918		155 17-CNL 113 337 Uen						
Approved	Checked	Date	Rev	Reference				
ETH/RZXC (Elemér Lelik)		2009-03-16	G	GASK2				

4.4 **Error situations**

The MTP3 Test Port can receive ASP_MTP3_PAUSE, ASP_MTP3_RESUME and ASP_MTP3_STATUS from the M3UA server to handle the case when the M3UA instance is not active in the M3UA server. For more information see section 4.2.

4.5 **Capacity and Limitations**

None.



			· · ·	-· \ <i>/</i>	
Prepared (also subject responsible if other)		No.			
ETH/RZX Gábor Bettesch +36 1 437 7918		155 17-CNL 113			
Approved	Checked	Date	Rev	Reference	
ETH/RZXC (Elemér Lelik)		2009-03-16	G	GASK2	

5 Function Specification for testing with SEA in STC mode

5.1 Connection establishment

By map operation an MPH connection is established towards the SEA entity determined via the Test Port Parameters. See [6],[7],[8],[9].

5.2 Data transfer

The same ASPs are used as in other modes, but only the 'data' field is used. Every other field is filled with 0.

When ASP_MTP3_TRANSFERreq is received from TTCN, then the 'data' field is forwarded to the SEA without any modification.

At reception of any message from SEA the message is put into the 'data' field of ASP_MTP3_TRANSFERind and every other field is filled with 0.

5.3 Disconnection

At unmap operation the MPH connection towards SEA is closed.



		1 0110 11011 01 2011 10/111011			,	(/
Prepared (also subject responsible if other)		No.				
ETH/RZX Gábor Bettesch +36 1 437 7918		155 17-CNL 113 337 Uen				
Approved	Checked	Date	Rev	Reference		
ETH/RZXC (Elemér Lelik)		2009-03-16	G	GASK2		

6 Function Specification for testing with real target in STC mode

The function specification described in chapter 4 is valid for this case with the following modifications:

- sio, opc, dpc, sls, ni, sut_pc, tester_pc fields are unused and are always
 0.
- m3ua_ver field is 0, which shows to the M3UA Server / M3UA Daemon that the received registration belongs to a user in STC mode.